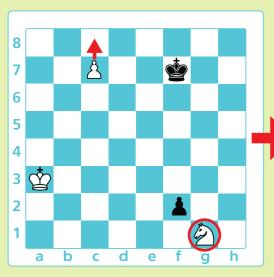
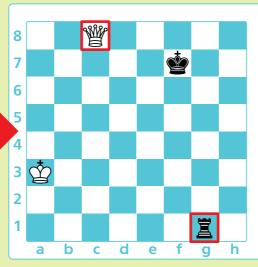
PROMOTING a Pawn

If a pawn reaches the **last rank**, the player gets to **replace it with any of the more powerful pieces** - a queen, a knight, a bishop or a rook. This complex move is called **promotion**. If a pawn makes






a capture on the last rank, the pawn gets promoted as well.

You can't promote your pawn to a king!



Look at the board and decide which of the pawns can be promoted in the next move. Check the correct answers below.





2 d2

g2
















Promoting a Pawn Worksheet



Worksheet Answer Key.

Scan the QR code to get the answer key for this worksheet. In it, you'll also find an explanation of how to solve the worksheet and additional learning resources.





Complete this worksheet online.

Scan the QR code below to open this interactive worksheet!

Let your child learn and play! The worksheet comes with a professional voice over of the task, and will be automatically checked and scored upon completion. Your child will also get suggestions of similar activities.



You can open this online worksheet in any browser and on any device. NO registration or app installation is needed to start learning. Just scan the QR code and there you are!

Ready to learn more? Use the code below to access a free lesson!

Interactive games, educational videos, online quizzes and our full worksheet collection - check it all out now!



https://www.kidsacademy.com/tg/



https://www.kidsacademy.com/classroom/